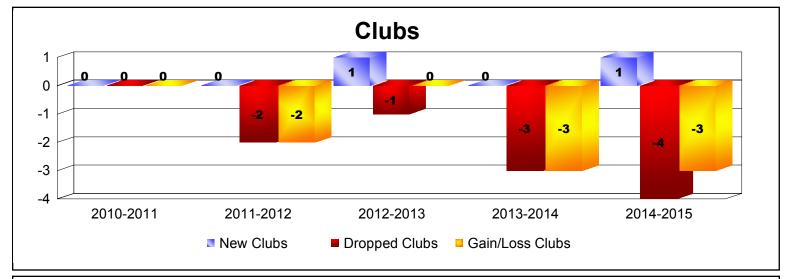
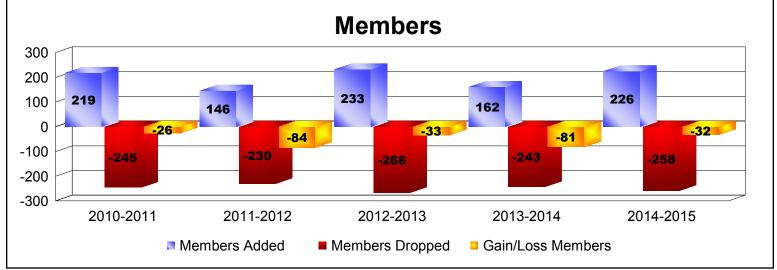
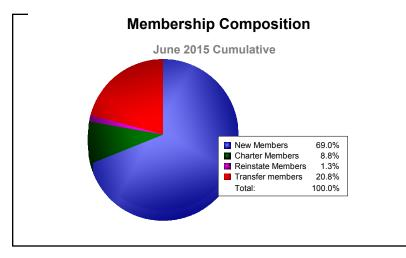
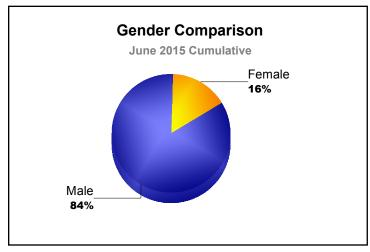
District 103CS As of June 2015 Cumulative

Year	New Clubs	Dropped Clubs	Gain/ Loss Clubs	New Members	Charter Members	Reinstate Members	Transfer Members	Total Member Added	Total Members Dropped	Gain/ Loss Members
2010-2011	0	0	0	192	0	6	21	219	-245	-26
2011-2012	0	-2	-2	127	0	2	17	146	-230	-84
2012-2013	1	-1	0	180	20	5	28	233	-266	-33
2013-2014	0	-3	-3	142	0	1	19	162	-243	-81
2014-2015	1	-4	-3	156	20	3	47	226	-258	-32
Average	0	-2	-2	159	8	3	26	197	-248	-51









MBR0065 Page 1 of 1 7/23/2015 9:08:33AM